

ALTAMERE

COLORBODY $^{\text{\tiny{TM}}}$ PORCELAIN AND GLAZED CERAMIC MOSAIC | TRUEDGE $^{\text{\tiny{TM}}}$ | REVEAL IMAGING $^{\text{\tiny{S}}}$

RAGNO°

ARTFULLY REIMAGINED





ALTAMERE[™]

Altamere™ has an elevated appearance of natural stone revealing a contemporary elegance for a seductive design. This exquisite look of limestone, enriched with linear streaks swaying seamlessly throughout, depicts an authentic resemblance that satisfies a refined style. Assemble stunning looks with neutral tones in large rectified sizes and a complementing stacked mosaic for a flawless finish.






COLORBODY™ PORCELAIN FLOOR TILE




AL45 Alpine White



AL47 Summit Gray

12 x 12 SHEET

GLAZED CERAMIC 1 x 3 STACKED MOSAIC




AL45 Alpine White



AL46 Mountain Beige



AL46 Mountain Beige



AL48 Charcoal Rock



AL47 Summit Gray



AL48 Charcoal Rock

USAGE

Floors	Walls	Countertops
F	W	С

$\mathsf{ALTAMERE}^{\scriptscriptstyle{\mathsf{M}}}$

SIZES

		THICKNESS	SQ. FT./ CARTON	PIECES/ CARTON
18 x 36 Floor Tile	(17-11/16" × 35-1/4") (45.00 cm × 89.50 cm)	3/8"	13.08	3
9 x 36 Floor Tile	(8-7/8" × 35-1/4") (22.50 cm × 89.50 cm)	3/8"	13.02	6
12 x 24 Floor Tile	(11-13/16" × 23-13/16") (30.00 cm × 60.48 cm)	5/16"	17.37	9
1 x 3 Stacked Mosaic* (Dot-Mounted)	(12-1/8" x 12-1/8" Sheet) (30.80 cm x 30.80 cm Sheet)	1/4"	10.2	10

^{*1} x 3 Mosaic is Glazed Ceramic

APPLICATIONS

	TARGET DCOF WET	SUITABLE
Dry & Level – Interior Floor	N/A	•
Wet & Level – Interior Floor	≥ 0.42	•
Shower Floors (Residential or Light Commercial)	≥ 0.42	•*
Exterior Floor Applications (including pool decking & other wet areas with minimal footwear)	≥ 0.60	
Ramps & Inclines	≥ 0.65	
Walls/Backsplashes	N/A	•
Countertops	N/A	•
Pool Linings	N/A	•*

A DCOF value of \geq 0.42 is the standard for tiles specified for level interior spaces expected to be walked upon when wet, as stated in ANSI A137.1-2012, Section 9.6. For more information about DCOF and the DCOF AcuTest™, visit ragnousa.com/DCOF.

APPLICATION NOTES:

Floor tile suitable for exterior applications in freezing and non-freezing climates, when proper installation methods are followed.

Mosaic tile suitable for exterior applications in non-freezing climates, when proper installation methods are followed.

*Mosaic tile only.



Reveal Imaging®



Wall Tile



Pre-Consumer Recycled Content













Post-Consumer Recycled Content

All or seclect items within this series meet the requirements for these qualifications. For more information visit ragnousa.com.

TRIM

DESCRIPTION	NUMBER	SIZE	SHAPE
Floor Bullnose	P-43C9	3 x 12	
Cove Base	P-36C9T	6 x 12	
Cove Base Outcorner	PC-36C9T	1 x 6	

Cove base trim is intended to coordinate with floor tile in the standard 90-degree installation position.

Cove base and cove corner trim are suitable for non-freezing climates only.

INSTALLATION

GROUT JOINT RECOMMENDATION	SHADE VARIATION	
Floor: 1/8" (3/16" when multiple sizes are installed in a modular pattern, and/or when installing tile with a length 15" or greater in a staggered brick-joint pattern; overlap should not exceed 33%.)	V3 High Variation	
Mosaic: 1/8"		

PERFORMANCE CHARACTERISTICS

	ASTM#	FLOOR RESULT	MOSAIC RESULT
Water Absorption	C373	< 0.5%	< 3.0%
Breaking Strength	C648	> 275 lbs	> 250 lbs
Scratch Hardness	MOHS	8.0	8.0
Chemical Resistance	C650	Resistant	Resistant
Abrasion Resistance	C1027	N/A	N/A

For additional information on test results, visit us at: ragnousa.com/information/TestResults.

NOTES

Since there are variations in all fired ceramic products, tile and trim supplied for your particular installation may not match these samples. Final color selection should be made from actual tiles and trim and not from tile samples or color reproductions. Manufactured in accordance with ANSI A137.1 standards.

Not for use on ramps. Water, oil, grease, improper drainage and certain footwear can create slippery conditions. Floor applications expected to be exposed to these conditions require extra caution in product selection. For additional information refer to "Factors to Consider" at: ragnousa.com/Factors.

Special consideration needs to be given when installing tiles greater than 15 inches. Please refer to ragnousa.com/LargeTiles for more information.

Special care should be taken when grouting with dark pigmented colors. A grout release is recommended to prevent finely powdered pigments from lodging in the pores of the surface. Use of a latex modified thin-set is recommended for installation.

PHOTOGRAPHY INDEX

Altamere™ in Mountain Beige 9 x 36 on floor

Page 2

Altamere[™] in Alpine White 12 x 24 on wall, center Altamere[™] in Charcoal Rock 18 x 36 on wall, outer Altamere[™] in Alpine White 18 x 36 on floor, center Altamere[™] in Charcoal Rock 18 x 36 on floor, outer

Page 4 Altamere™ in Mountain Beige 9 x 36 on floor

RAGNO

7834 C.F. Hawn Freeway Dallas, TX 75217 USA

info@ragnousa.com www.ragnousa.com

©2018 Ragno | 06.18 | RGBRO117