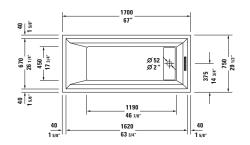
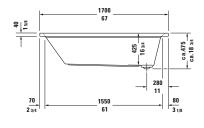


2nd floor Design by sieger design

Bathtub rectangle, built-in, with one backrest slope, with special waste and overflow, cUPC listed 1/4" sanitary acrylic







Length inch	Width inch	Depth/Height inch	Capacity gal	Weight lbs	Model-No.	USD	
						White -	
Bathtub							
66 7/8"	29 1/2"	16 7/8"	55.0	72.8	700075 00 0 00 009	0 2,645	
Bathtub inclusiv	e whirlsystem						
Air-System with	remote				710075 00 1 46 109	5,690	
Jet-System with	remote	710075 00 2 46 109	o 5,690				
Jet-System with	remote and heater	710075 00 2 52 109	6,080				
Jet-System with remote, heater and ozone					710075 00 2 53 109	0 7,500	
Combi-System with remote					710075 00 3 46 109	0 6,960	
Combi-System with remote and heater					710075 00 3 52 109	0 7,420	
Combi-System with remote, heater and ozone					710075 00 3 53 109	0 8,750	
Combi-System with light and remote					710075 00 4 46 109	7,635	
Combi-System with light, remote and heater					710075 00 4 52 109	0 8,085	
Combi-System with light, remote, heater and ozone					710075 00 4 53 109	9,450	
Accessories for	bath- and whirltub						
Tile flange	batii- aliu Willi (tub	790112 00 0 00 000	0 225				
Special waste and overflow, for outlet in foot area, plastic, Chrome trim, (included)					790037 5	255	
Support frame, (included)					790108 00 0 00 000	0 160	
Bathtub anchors					790103 00 0 00 000	0 65	
Stereo transducers (speakers) for bathtubs and whirltubs					791818 00 0 00 000	1,750	
Accessories for							
Suitable tub cove	ers see page 538 - 53	19					

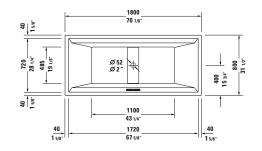
Infobox: Bathtub incl. special drain kit, Chrome / Bathtubs are cUPC listed / Bathtubs with whirlsystem are cUPC and cIAPMO®ELECTRICAL listed

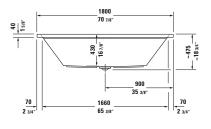


2nd floor Design by sieger design

Bathtub rectangle, built-in, with two backrest slopes, with special waste and overflow, cUPC listed 1/4" sanitary acrylic







Length inch	Width inch	Depth/Height inch	Capacity gal	Weight lbs	Model-No.	USD
						White - 0
Bathtub						
70 7/8"	31 1/2"	16 7/8"	64.0	75.0	700076 00 0 00 00	2,920
Bathtub inclusiv	e whirlsystem					
Air-System with	remote				710076 00 1 46 10	6,020
Jet-System with remote					710076 00 2 46 10	6,020
Jet-System with remote and heater					710076 00 2 52 10	6,450
Jet-System with remote, heater and ozone					710076 00 2 53 10	7,830
Combi-System with remote					710076 00 3 46 10	7,290
Combi-System with remote and heater					710076 00 3 52 10	7,755
Combi-System with remote, heater and ozone					710076 00 3 53 10	9,115
Combi-System with light and remote					710076 00 4 46 10	8,055
Combi-System with light, remote and heater					710076 00 4 52 10	8,485
Combi-System with light, remote, heater and ozone					710076 00 4 53 10	9,860
Accordant for	bath- and whirltub					
Tile flange	batti- allu Willi ttub				790112 00 0 00 00	00 225
Special waste and overflow, for central outlet, plastic, Chrome trim, (included)					790037 6	285
Support frame, (included)					790108 00 0 00 00	
Bathtub anchors					790103 00 0 00 00	
Stereo transducers (speakers) for bathtubs and whirltubs					791818 00 0 00 00	1,750
	, , , , , , , , , , , , , , , , , , , ,					
Accessories for	bathtub					
Suitable tub cove	ers see page 538 - 53	19				

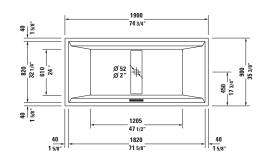
Infobox: Bathtub incl. special drain kit, Chrome / Bathtubs are cUPC listed / Bathtubs with whirlsystem are cUPC and cIAPMO®ELECTRICAL listed

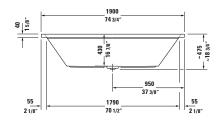


2nd floor Design by sieger design

Bathtub rectangle, built-in, with two backrest slopes, with special waste and overflow, cUPC listed 1/4" sanitary acrylic







Length inch	Width inch	Depth/Height inch	Capacity gal	Weight lbs	Model-No.	USD
						White - 00
Bathtub						
74 3/4"	35 1/2"	16 7/8"	74.0	88.2	700160 00 0 00 009	0 3,465
Bathtub inclusiv	ve whirlsystem					
Air-System with	remote				710160 00 1 46 109	0 6,020
Jet-System with remote					710160 00 2 46 109	o 6,020
Jet-System with	remote and heater				710160 00 2 52 109	0 6,450
Jet-System with remote, heater and ozone					710160 00 2 53 109	0 7,830
Combi-System with remote					710160 00 3 46 109	7,290
Combi-System with remote and heater					710160 00 3 52 109	7,755
Combi-System with remote, heater and ozone					710160 00 3 53 109	0 9,115
Combi-System with light and remote					710160 00 4 46 109	0 8,055
Combi-System with light, remote and heater					710160 00 4 52 109	0 8,485
Combi-System with light, remote, heater and ozone					710160 00 4 53 109	9,860
Accessories for	bath- and whirltub					
Tile flange					790112 00 0 00 000	0 225
Special waste and overflow, for central outlet, plastic, Chrome trim, (included)					790037 6	285
Support frame, (included)					790110 00 0 00 000	0 160
Bathtub anchors	;				790103 00 0 00 000	0 65
Stereo transduce	ers (speakers) for bath	ntubs and whirltubs		-	791818 00 0 00 000	0 1,750
Accessories for	hathtuh					
	ers see page 538 - 53	39				
	, . , . ,					

Infobox: Bathtub incl. special drain kit, Chrome / Bathtubs are cUPC listed / Bathtubs with whirlsystem are cUPC and cIAPMO®ELECTRICAL listed