BATHROC

STAINLESS STEEL PRODUCTS LEHNEN CONCEPT



Straight handrail

Diameter: 32 mm

Length: 30 cm

Length: 45 cm

L40004000 L40006000

Article No.

L40003000

L40121100

L40121200

Length: 60 cm

Material: stainless steel, smooth, polished.

Mount with holes for 3 mounting screws each flange.

Additional cover caps in polished stainless steel for the mounting screws.

Includes an assembly kit for hard walls (full brick, concrete).

	Α
L40003000	300
L40004000	450
L40006000	600



Diameter: 32 mm 30 x 60 cm

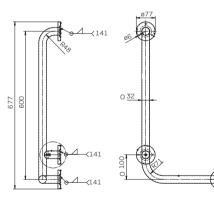
left (in the picture)

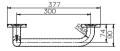
right

Material: stainless steel, smooth, polished

Mount with 8 holes for mounting screws. Additional cover caps in polished stainless steel for the mounting screws.

Includes an assembly kit for hard walls (full brick, concrete).







STAINLESS STEEL PRODUCTS LEHNEN CONCEPT

Article No.

Wall-mounted U-shaped fixed support handle

Diameter: 32 mm

Length: 60 cm

Length: 70 cm

L40301000

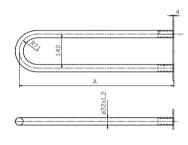
L40302000

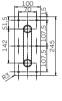
Material: stainless steel, smooth, polished

Fastened with a 100 x 245 x 4 mm mounting plate with holes for 6 mounting screws. Additional plastic cover caps in grey colour (RAL7037) for the mounting screws.

Includes an assembly kit for hard walls (full brick, concrete).

	А
L40301000	600
L40302000	700





Wall-mounted U-shaped hinged support handle

Diameter: 32 mm

Length: 60 cm

Length: 70 cm

Length: 85 cm

L40401000

L40402000

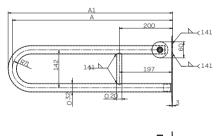
L40403000

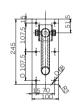


Material: stainless steel, smooth, polished

Fastened with a 100 x 245 x 3 mm mounting plate with holes for 6 mounting screws. Additional plastic cover caps in grey colour (RAL7037) for the mounting screws. Includes an assembly kit for hard walls (full brick, concrete).

	А	A1
L40401000	600	616
L40402000	700	716
L40403000	850	866







STAINLESS STEEL PRODUCTS LEHNEN CONCEPT

Article No.

Tilting shower seat with drain hole

40 x 40 cm

L42001000



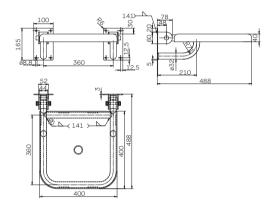
Colour: white

Material: stainless steel, smooth, polished Maximum permissible load: 200 kg

Wall-mounted with two 100 x 165 x 3 mm plates with holes for 4 mounting screws; the removable seat bottom is made of PP.

Additional plastic cover caps for the mounting screws and plastic covers on hinges in grey (RAL7037).

Includes an assembly kit for hard walls (full brick, concrete).



Shower curtain rail, straight

90 cm

120 cm

150 cm

Material: stainless steel, smooth, polished Diameter: 22mm

Includes 12 shower curtain rings and an assembly kit for hard walls (full brick, concrete).

New construction allows to shorten the shower curtain rail.

А
900
1200
1500



L43001000

L43002000

L43003000



STAINLESS STEEL PRODUCTS LEHNEN CONCEPT

Article No.

L43101000

L43102000

L43103000



Shower curtain rail for corner mounting

90 x 90 cm (18 pcs. of shower curtain rings)

120 x 120

(24 pcs. of shower curtain rings)

150 x 150 cm (36 pcs. of shower curtain rings)

Material: stainless steel, smooth, polished

Diameter: 22 mm

Corner-mounting with an additional 500 x 4 mm


ceiling mount.

Includes shower curtain rings and an assembly kit

for hard walls (full brick, concrete).



	А
L43101000	900
L43102000	1200
L43103000	1500





Shower curtain rail

90 x 90 x 90 cm (30 pcs. of shower curtain rings)

120 x 120 x 120 cm (30 pcs. of shower curtain rings)

150 x 150 x 150 cm (42 pcs. of shower curtain rings)

Material: stainless steel, smooth, polished Diameter: 22 mm

2 additional 500 x 4 mm ceiling mountings. Includes shower curtain rings and an assembly kit

for hard walls (full brick, concrete).



L43201000

L43202000

L43203000



Shower curtain

90 x 90 x 90 cm

(30 pcs. of shower curtain rings)

Dimensions: 1800 x 2000 mm (without shower curtain rings - included in shower curtain rail)

Material: 100% synthetic Can be washed to 60° C. Water resistance

It has 12 plastic eyelets at a distance of 150 mm.

BATHRO

POWDER COATED STEEL PRODUCTS LEHNEN NOVUS

Article No.



Straight handrail

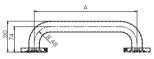
Diameter: 32 mm

Length: 30 cm

L50003000

Length: 60 cm

L50006000

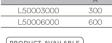


Material: powder coated steel, white Maximum permissible load: 150 kg

Mount with 77 mm cover caps and with 6 holes for mounting screws.

Additional plastic cover caps in grey colour (RAL7037).

Includes	an	assembly	kit	for	hard	walls	(full	brick,
concrete	()							







Diameter: 32 mm 30 x 60 cm

right

left (in the picture)

L50121100

L50121200



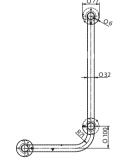
Material: powder coated steel, white


Maximum permissible load: 150 kg

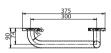
Mount with 77 mm cover caps and with 8 holes for mounting screws.

Additional plastic cover caps in grey colour (RAL7037).

Includes an assembly kit for hard walls (full brick, concrete).









POWDER COATED STEEL PRODUCTS LEHNEN NOVUS

Article No.



Wall-mounted U-shaped support handle

Diameter: 32 mm

Length: 60 cm

Length: 70 cm

L50301000

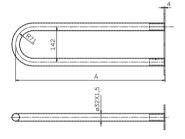
L50302000

Material: powder coated steel, white
Maximum permissible load: 120 kg
Fastened with a 100 x 245 x 4 mm mounting plate
with holes for 6 mounting screws.

Additional plastic cover caps in grey colour (RAL7037) for the mounting screws.

Includes an assembly kit for hard walls (full brick, concrete).

	А
L50301000	600
L50302000	700







Wall-mounted U-shaped hinged support handle

Diameter: 32 mm

Length: 60 cm

Length: 70 cm

L50401000

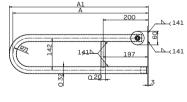
L50402000


Material: powder coated steel, white Maximum permissible load: 150 kg Fastened with a 100 x 245 x 3 mm mounting plate with holes for 6 mounting screws. Additional plastic cover caps in grey (RAL7037) for the mounting screws.

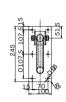
Includes an assembly kit for hard walls (full brick, concrete).

	Α	A1
L50401000	600	616
L 50402000	700	716









BATHROOM

POWDER COATED STEEL PRODUCTS LEHNEN NOVUS

Article No.

L52001000

Tilting shower seat with drain hole

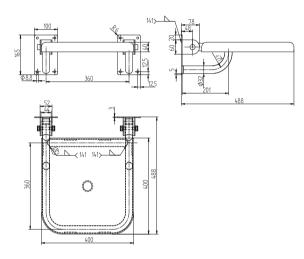
40 x 40 cm,

Colour: white Material: powder coated steel, white Maximum permissible load: 200 kg

Wall-mounted with two $100 \times 165 \times 3$ mm mounting plates with holes for 4 mounting screws; the removable seat bottom is made of PP.

Additional plastic cover caps for the mounting screws and plastic covers on hinges in grey (RAL7037).

Includes an assembly kit for hard walls (full brick, concrete).



PRODUCT AVAILABLE TILL THE END OF STOCK

SIAINLES	S SIEEL PRODUCIS
LEHNEN	EVOLUTION



L30003071 L30004071

L30006071

L30008071

*



L30003071

L30004071

L30006071

L30008071

Handrail diameter: Ø 30 mm

length: 300 mm

length: 400 mm

length: 600 mm

length: 800 mm

mat stainless steel, white

Mounting set for hard wall (full brick, concrete) included in the set.

-		1101101	***	(, 0,,,,	211011	001101000	 	 00
	Δ							
_				_1				
				- 1				





300

400

600

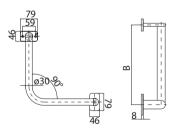
800

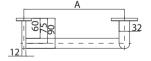


diameter: Ø 30 mm

mat stainless steel, white

Mounting set for hard wall (full brick, concrete) included in the set.





L30111071



Produced by:

STAINLESS STEEL PRODUCTS LEHNEN EVOLUTION Article No. Angled handrail 300 x 600 mm diameter: Ø 30 mm L30121171 - left (in the picture) L30121271 mat stainless steel, white Mounting set for hard wall (full brick, concrete) included in the set. L30201071 Shower handrail 762 x 762 mm diameter: Ø 30 mm mat stainless steel, white Can be combined with hanging seat L32001001. Mounting set for hard wall (full brick, concrete) included in the set. Shower handrail with shower head rail 762 x 762 x 1100 mm shower hand rail diameter: Ø 30 mm shower head holder diameter: Ø 30 mm mat stainless steel, white L30231171 L30231271 - left (in the picture) Can be combined with hanging seat L32001001. Mounting set for hard wall (full brick, concrete) included in the set. 687 484

Produced by:

Article No.



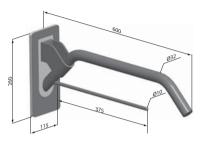
Support handle with towel holder

length: 600 mm diameter: Ø 32 mm

mat stainless steel, with white elements

Mounting set for hard wall (full brick, concrete) included in the set.

L30301001





Upholstered hinged handl	е
--------------------------	---

diameter: Ø 38 mm length: 600 mm length: 700 mm length: 850 mm

mat stainless steel, with white elements

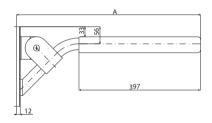
Mounting set for hard wall (full brick, concrete) included in the set.

L30401001 L30402001 L30403001

L30411001

L30412001 L30413001

	А
L30401001	600
L30402001	700
L30403001	850



Bow-type folding handrail with toilet paper holder

diameter: Ø 38 mm length: 600 mm length: 700 mm length: 850 mm

mat stainless steel, with white elements

Mounting set for hard wall (full brick, concrete) included in the set.

	Α	
	397	
	. 75 <u>.</u> 160	
+t_⊥ l		
	·	_
\mathbb{T}/\mathcal{S}		
	(
#		

115 85	
	260

L30411001 L30412001 700 L30413001 850

Produced by:

STAINLESS STEEL PRODUCTS LEHNEN EVOLUTION Article No. L31001001 Toilet paper roll holder * Wall assemble 142 x 190 mm mat stainless steel, with white elements Mounting set for hard wall (full brick, concrete) included in the set. * L31031001 Toilet brush holder with toilet brush height: 372 mm diameter: Ø 90 mm Mounting set for hard wall (full brick, concrete) included in the set. L31151001 Wall hook, white mat stainless steel, with white elements Mounting set for hard wall (full brick, concrete) included in the set. L31201100 Tiltable mirror with operating lever 600 x 450 x 5 mm Smoothly adjustable from 0° to 22° Mounting set for hard wall (full brick, concrete) included in the set.

Article No.

L32001001

L32005001

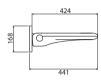


Shower seat

mat stainless steel, seat white, smooth made from PUR foam

Mounting set for hard wall (full brick, concrete) included in the set.

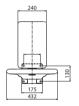




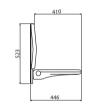
Shower seat

mat stainless steel, seat white, smooth made from PUR foam

Mounting set for hard wall (full brick, concrete) included in the set.



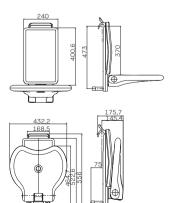




Hang-mounted shower seat

mat stainless steel, seat white, smooth made from PUR foam mounting on rail

Price of seat without rail.



L32010101





STAINLESS STEEL PRODUCTS LEHNEN EVOLUTION

Article No.

L33101001

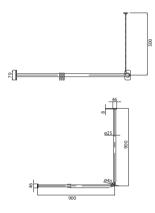


Curtain rail 900 x 900 mm

mat stainless steel, white

Diameter: \emptyset 25 mm, comer assembly with additional mounting elements $500 \times 4 \text{ mm}$

12 white handles for curtain and mounting instruction for hard wall (full brick, concrete) included in the set.



Aqualon shower curtain

Material: polystyrene

Dimensions: 1800 x 2000 mm

L33313000



BATH WIT BAR 300

600



Handrail

length: 300 mm wavy smooth mat polished

L1000102 L1000101 L1000104 L1000100

length: 600 mm wavv smooth mat

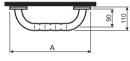
polished

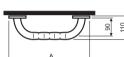
L1000602 L1000601 L1000604 L1000600

diameter: Ø 32 mm

Mounting set for hard wall (full brick, concrete) included in the set.







2 1 4 0 0



L100060

Angled rail 90°

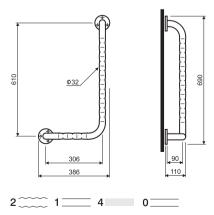
306 x 610 mm diameter: Ø 32 mm

> - right wavy smooth mat polished

L1012112 L1012111 L1012114 L1012110

- left (in the picture) wavy smooth mat polished

L1012122 L1012121 L1012124 L1012120



BATHROON WITHOUT

STAINLESS STEEL PRODUCTS LEHNEN FUNKTION



Short shower handrail with angled shower head rail

600 x 1100 mm diameter: Ø 32 mm

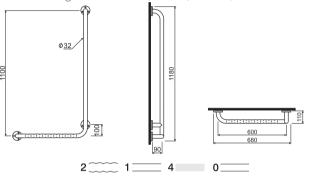
> right (in the picture) wavy smooth mat polished

- left wavy smooth mat polished L1023112 L1023111 L1023114 L1023110

Article No.

L1023122 L1023121 L1023124 L1023120

Mounting set for hard wall (full brick, concrete) included in the set.





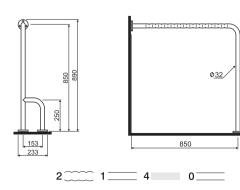
Floor-to-wall support rail

Dimensions: 850 x 850 mm diameter: Ø 32 mm

- right (in the picture) wavy smooth mat polished

- left wavy smooth mat polished L1052112 L1052111 L1052114 L1052110

L1052122 L1052121 L1052124 L1052120



Article No.

Washbasin support handle

length: 500 mm diameter: Ø 32 mm

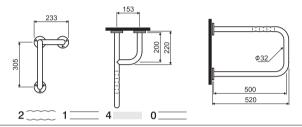


L1040112 L1040111 L1040114 L1040110

- left wavy smooth mat polished

L1040122 L1040121 L1040124 L1040120

Mounting set for hard wall (full brick, concrete) included in the set.



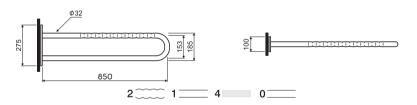


U-shaped support handle

wavy smooth mat polished L1054502 L1054501 L1054504 L1054500

- length: 850 mm
- diameter: Ø 32 mm

Mounting set for hard wall (full brick, concrete) included in the set.

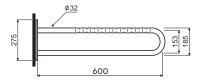


U-shaped support handle



wavy smooth mat polished L1054602 L1054601 L1054604 L1054600

- length: 600 mm
- diameter: Ø 32 mm





Article No.

L1061102

L1061101 L1061104

L1061100

L1061202

L1061201 L1061204

L1061200



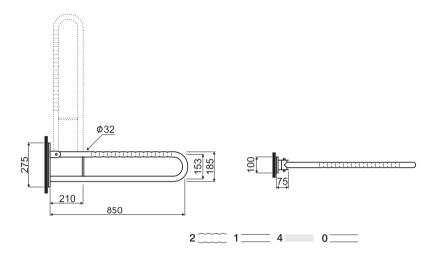
U-shaped support handle

wavy smooth mat polished

- length: 850 mm

- diameter: Ø 32 mm

Mounting set for hard wall (full brick, concrete) included in the set.

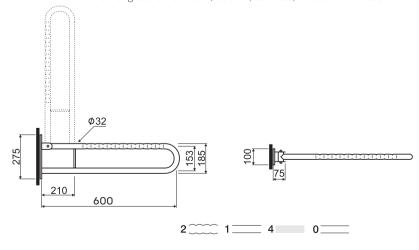


Folding rail Foldable, bow-shaped



wavy smooth mat polished

- length: 600 mm
- diameter: Ø 32 mm



Article No.

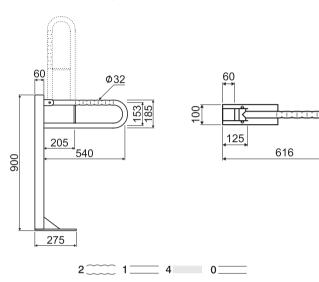


U-shaped hinged handle floor mounted

wavy smooth mat polished

- length: 550 mm
- diameter: Ø 32 mm

Mounting set included in the set.



L1061401 L1061404 L1061400

L1061402



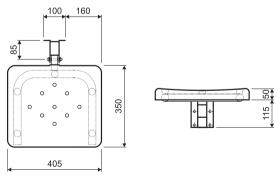
Shower seat

Dimensions: 405 x 350 mm

wavy smooth mat polished

For wall mounting, seat surface with holes made of PVC.

Mounting set for hard wall (full brick, concrete) included in the set.



2 1 4 0

L1200102 L1200101 L1200104 L1200100



Shower seat with back rest

Dimensions: 482 x 530 mm

wavy smooth mat polished L1221102 L1221101 L1221104 L1221100

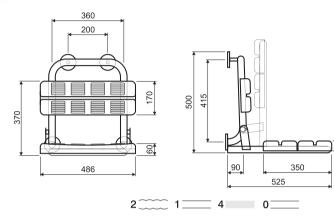
> L1223102 L1223101

L1223104 L1223100

Article No.

For wall mounting, seat surface made of PVC modules.

Mounting set for hard wall (full brick, concrete) included in the set.





Hang-mounted shower seat with back rest

Dimensions: 482 x 530 mm

wavy smooth mat polished

For insertion into round tube, seat surface made of PVC modules.


150 8 \$20 486 95 525



Produced by:

370

Article No.



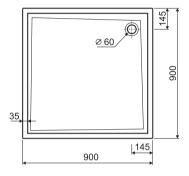
Shower tub


900 x 900 mm

Made of stainless steel, with anti-slippery surface, for built-in into floor, complete with outflow siphon.

Outflow siphon Viega V102326 and strainer V117429 included in the set.

L1550200



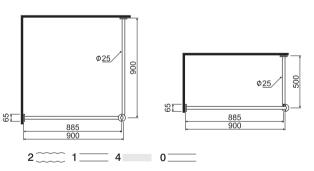


Curtain rail

900 x 900 mm

wavy smooth mat polished

For corner mounting, with ceiling support (500 mm) in corner.



L1410102 L1410101 L1410104 L1410100



WC paper roll holder

with clamp fastening

wavy smooth mat polished

2 1 4 0

L1103102 L1103101 L1103104 L1103100

STAINLESS STEEL PRODUCTS LEHNEN FUNKTION Article No. Shower head holder L1120202 wavy smooth L1120201 L1120204 mat polished L1120200 For mounting on shower handrail, with smooth vertical support (L1023111, L1023121). 2 1 4 0 0 Tilting mirror fixture (without mirror) L1600512 wavy smooth L1600511 L1600514 mat polished L1600510 2 elements (mirror not included), for crystal mirror 6 mm (dimensions: 600 x 400 mm), with control levers. 2 1 4 0 ==



SHOWER ENCLOSURES AND TRAYS



